Caledonia Community Schools District Data Review Winter 2023-2024



Board of Education Meeting February 26, 2024

Committee of the Whole February 21, 2024

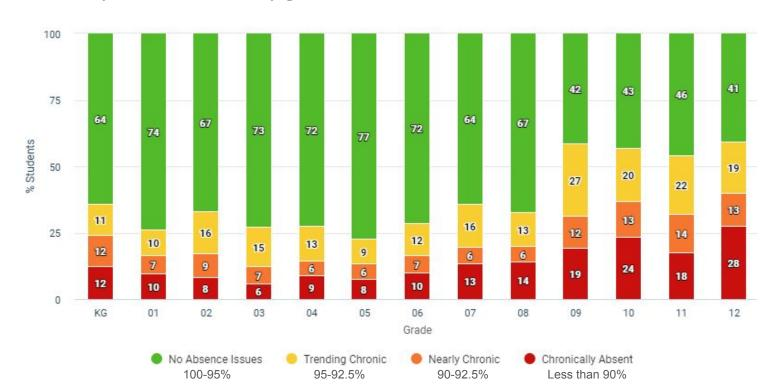


Attendance Trends

Attendance Trends by Grade

Chronic absenteeism, a primary cause of poor academic achievement, is defined as missing at least 10 percent of days in a school year for any reason, including excused and unexcused absences.

Chronically absent students by grade

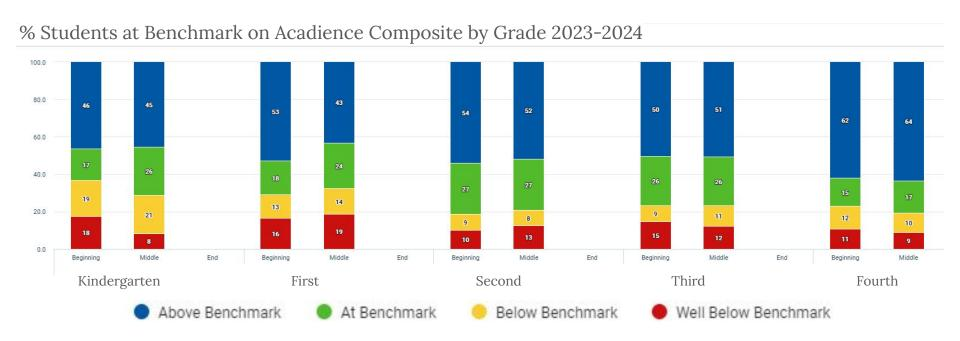




Assessment Trends Acadience

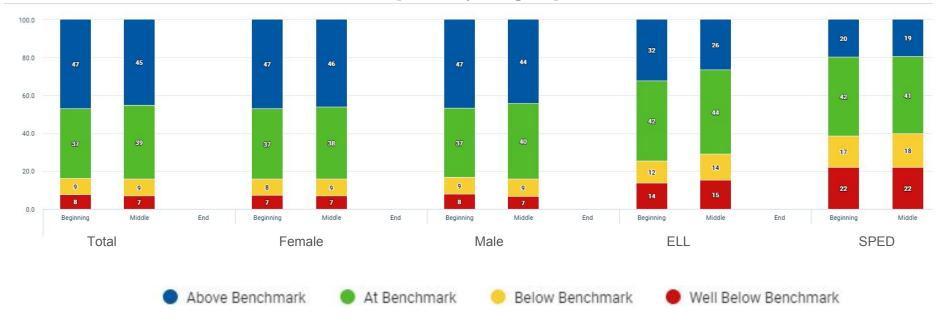
Acadience 2023 by Grade

Universal screening and progress monitoring assessment that measures the acquisition of early literacy skills from kindergarten through sixth grade.



Acadience 2023 by Program

% Students at Benchmark on Acadience Composite by Subgroup 2023-2024





Assessment Trends iReady

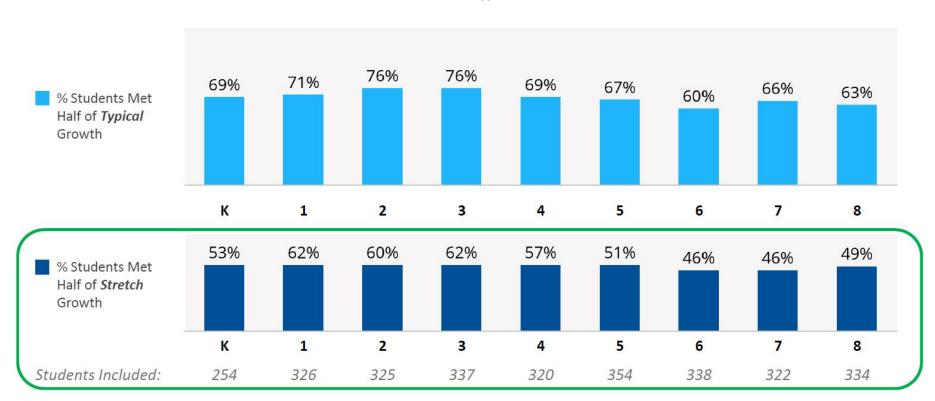
iReady Reading Diagnostic assesses students' reading skills to the sub-domain level, measuring:

- Phonological Awareness
- Phonics
- High-frequency words
- Vocabulary
- Comprehension in literature
- Comprehension in informational texts

The iReady Math diagnostic is an adaptive assessment that adjusts questions based on student responses, leading to an individualized learning path for growth.

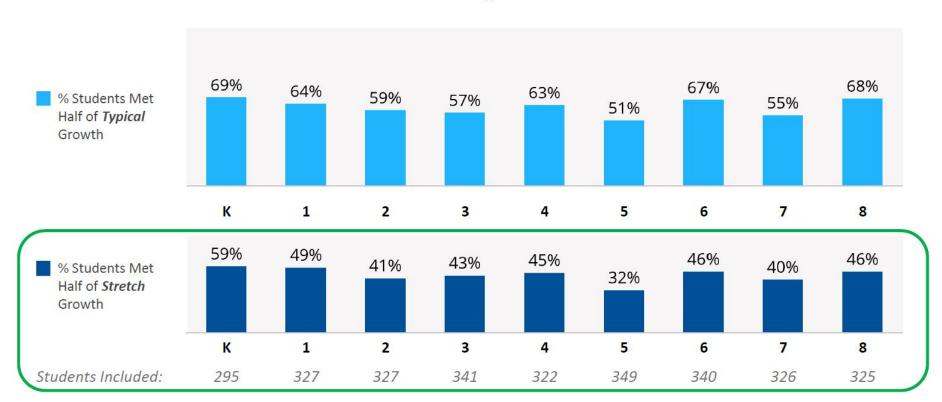
How are students progressing toward typical & stretch growth?

% Students Who Met Half of Typical and Stretch Growth



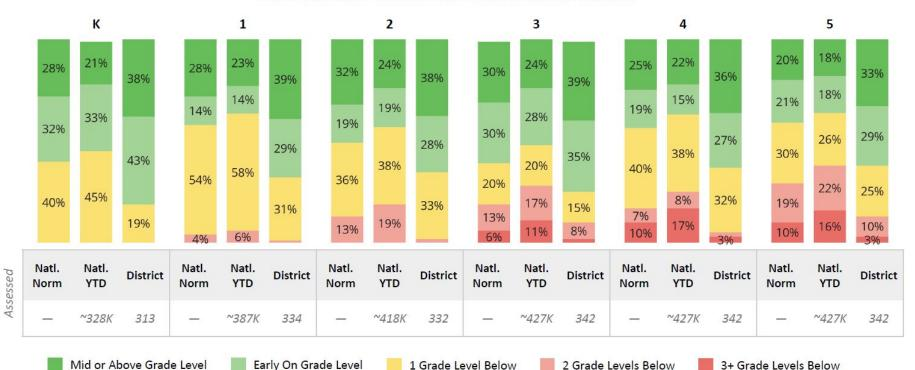
How are students progressing toward typical & stretch growth?

% Students Who Met Half of Typical and Stretch Growth



How do the District's Placements Compare to the Benchmarks?

Winter Placement Distribution for District and Benchmarks



Natl. Norm: i-Ready National Norms Winter 18-19

Students

Natl. YTD: National Year-to-Date Winter 23-24

How do the District's Placements Compare to the Benchmarks?

Winter Placement Distribution for District and Benchmarks



Mid or Above Grade Level

Early On Grade Level

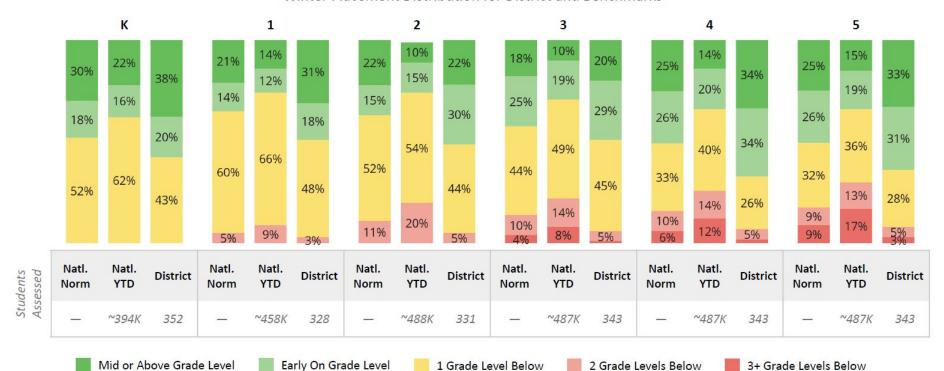
1 Grade Level Below

2 Grade Levels Below

3+ Grade Levels Below

How do the District's Placements Compare to the Benchmarks?

Winter Placement Distribution for District and Benchmarks

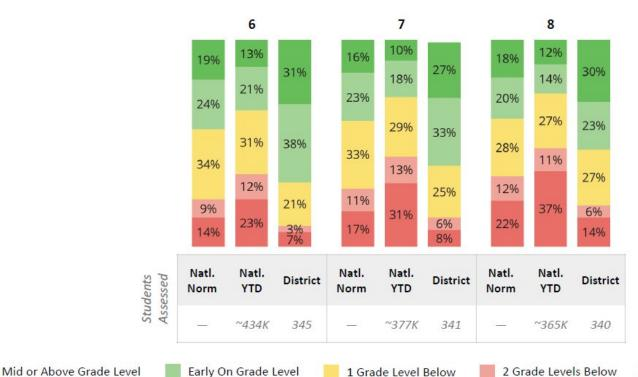


Natl. Norm: i-Ready National Norms Winter 18-19 Natl. YTD: National Year-to-Date Winter 23-24

3+ Grade Levels Below

How do the District's Placements Compare to the Benchmarks?

Winter Placement Distribution for District and Benchmarks



Natl. Norm: i-Ready National Norms Winter 18-19

Natl. YTD: National Year-to-Date Winter 23-24



Questions?