Teaching & Learning

State Data Presentation

September 19, 2022



Student Achievement Data



One year high level look at district score averages (K-12) compared to the prior year

Scores are noted per subject areas

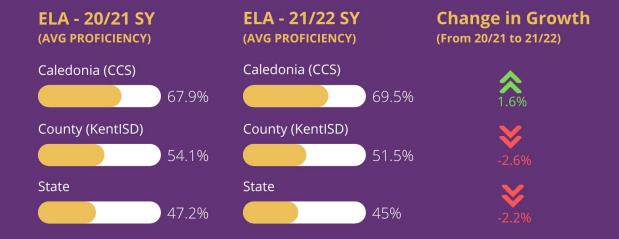
#WeAreCAL

State Testing Proficiency - ELA

Data Comparison (M-STEP/SAT)

Source: MiSchoolData





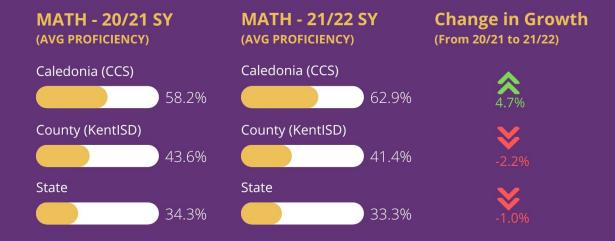
CCS saw an increase in academic proficiency by 1.6%, where as the county decreased by 2.6% and the State decreased by 2.2%

State Testing Proficiency - MATH

Data Comparison (M-STEP/SAT)

Source: MiSchoolData






CCS saw an increase in academic proficiency by 4.7%, where as the county decreased by 2.2% and the State decreased by 1.0%

State Testing Proficiency - Social Studies (SS)

Data Comparison (M-STEP)

Source: MiSchoolData





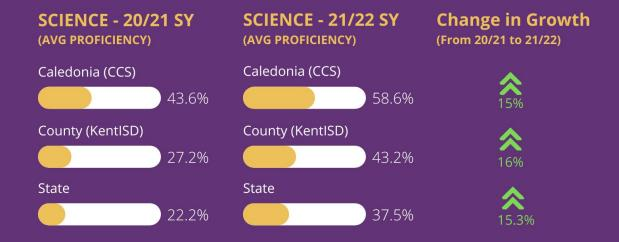
All three comparisions saw a decrease in proficiency

State Testing Proficiency - Science

Data Comparison (M-STEP)

Source: MiSchoolData





All three comparisions saw an increase. There is only 1 year of comparative data for Science because the state stopped science assessments as they made changes to the standards

Student Achievement Data



News outlets locally and around the country are reporting the decline in student performance due to disruptions caused by the pandemic.

State test scores continue seven-year decline

Source: The Alpena News (Sept 22)

Latest standardized test scores show deep impact of COVID-19 on student learning

Source: Lansing State Journal (Sept 22)

Michigan test scores down sharply from pre-pandemic Source: Chalkbeat Detroit (Sept 22)

The Pandemic Erased Two Decades of Progress in Math and Reading

Source: The New York Times (Sept 22)

American students' test scores plunge to levels unseen for decades

Source: Washington Post (Sept 22)

US Education secretary: COVID hurt student academic achievements, but we can recover

Source: USA Today (Sept 22)

Student Achievement Data



But here in Caledonia, we see a different story!

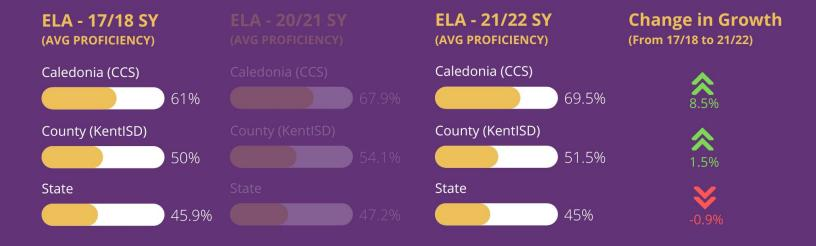
#WeAreCAL

State Testing Proficiency - ELA

Data Comparison (M-STEP/SAT)

Source: MiSchoolData





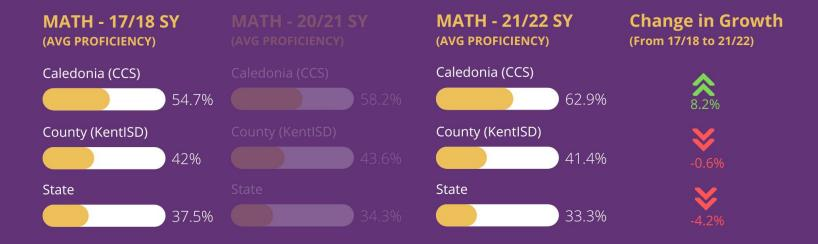
CCS saw an increase in academic proficiency by 8.5%, where as the county only increased by 1.5% and the State actually decreased by 0.9%

State Testing Proficiency - MATH

Data Comparison (M-STEP/SAT)

Source: MiSchoolData






CCS saw an increase in academic proficiency by 8.2%, where as the county decreased by 0.6% and the State decreased by 4.2%

State Testing Proficiency - Social Studies (SS)

Data Comparison (M-STEP)

Source: MiSchoolData





CCS saw an increase in academic proficiency by 3.9%, where as the county decreased by 3.2% and the State decreased by 6.1%