2019 SAT, PSAT and M-STEP District Results

Caledonia Community Schools Board of Education Meeting September 16, 2019



State Required Assessments: Spring 2019 Elementary and Middle Schools

M-STEP (3-7 grades)

English Language Arts and Math

Social Studies (5th grade only)

Science* (5th grade only)

*Scores not released due to new standards

PSAT and M-STEP (8th grade)

PSAT 8/9: English Language Arts and Math

M-STEP: Social Studies

M-STEP: Science*

*Scores not released due to new standards

State Required Assessments: Spring 2019 High School

PSAT (9th and 10th grade)

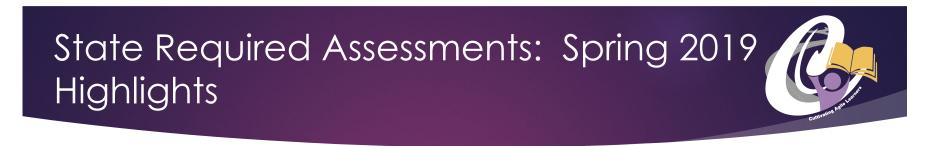
PSAT 8/9 & 10: English Language Arts

Math

MME (11th grade)

- SAT: English Language Arts and Math
- M-STEP: Social Studies
- M-STEP: Science*
- ACT WorkKeys

*Scores not released due to new standards



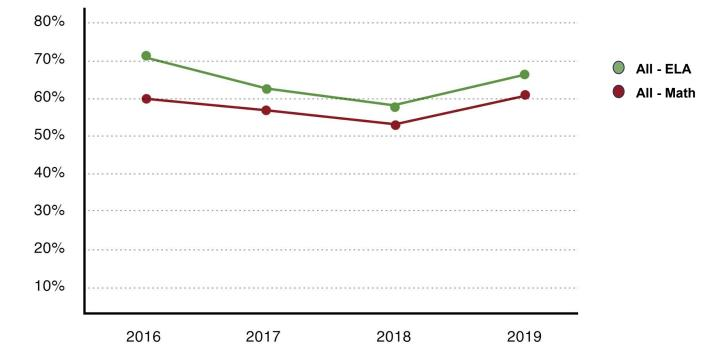
- Combined M-STEP grade level scores were above the state averages in all content areas and grade levels.
- Combined M-STEP grade level scores were above the Kent ISD averages in all content areas and grade levels.
- M-STEP Combined scores for all students in grades 3-7 increased in both ELA and Math.
- All CCS 3-8 grade level content area scores (ex. 4th grade ELA) increased with the exception of 3rd grade Math, which decreased by 1%.

State Required Assessments: Spring 2019 Sub-test and sub-group overview

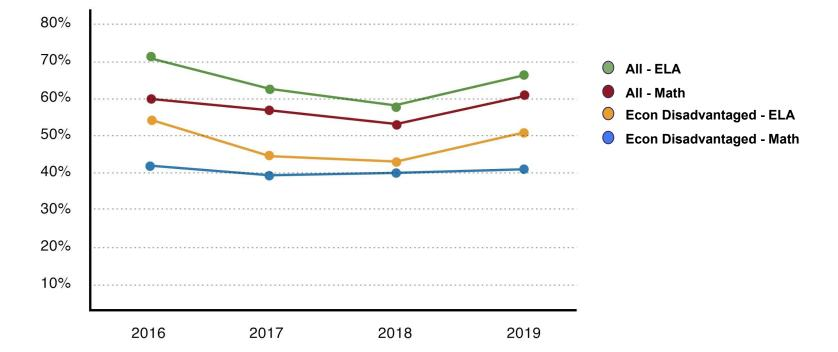
- 67% of CCS sub-tests improved.
- Subtest Improvement
 - ex. KMMS 7th grade math
 - Elementary
 - 27/42 = 66%
 - Middle Schools
 - 17/21 = 81%
 - High School
 - \bullet 0/3 = 0%

- **30%** of **subgroup** scores improved.
- Subgroup Improvement
 ex. Economically Disadvantaged
 - M-STEP 3-7
 - \blacksquare 4/6 = 66%
 - PSAT 9/10 and SAT
 - \bullet 6/24 = 25%

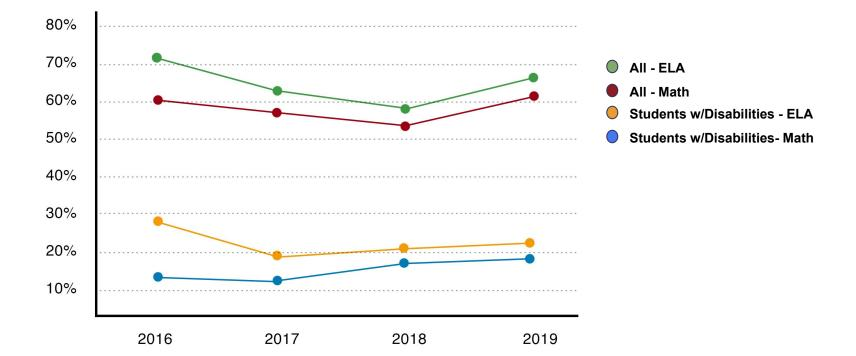
Caledonia M-STEP % Proficient Grades 3-7 ELA & Math All Students



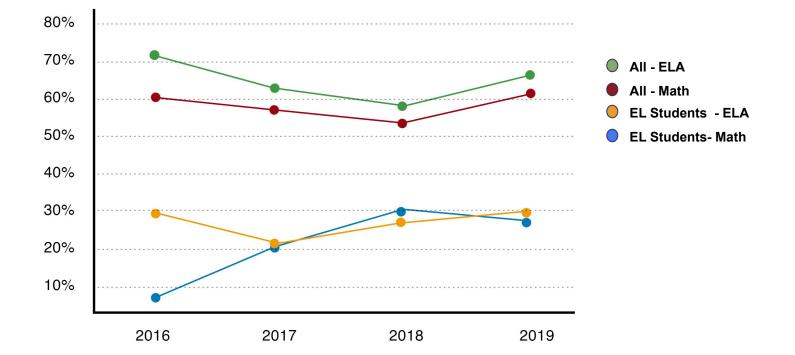
Caledonia **M-STEP** % Proficient Grades 3-7 ELA & Math Economically Disadvantaged



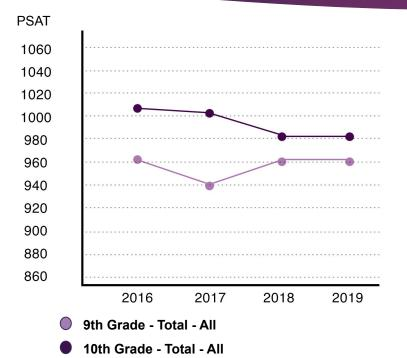
Caledonia **M-STEP** % Proficient Grades 3-7 ELA & Math Students with Disabilities

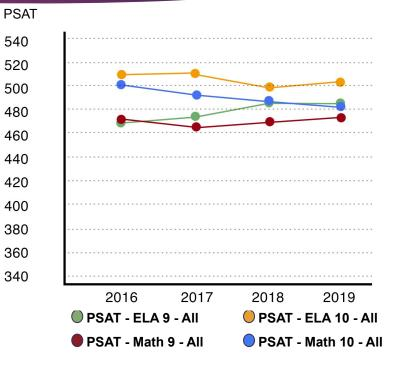


Caledonia M-STEP % Proficient Grades 3-7 ELA & Math English Learners

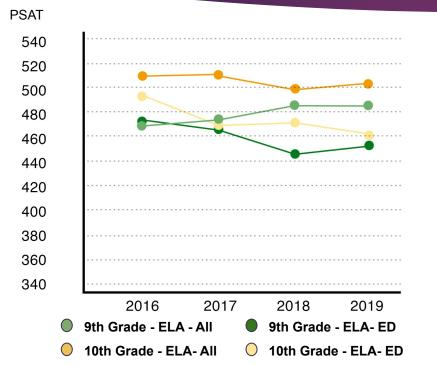


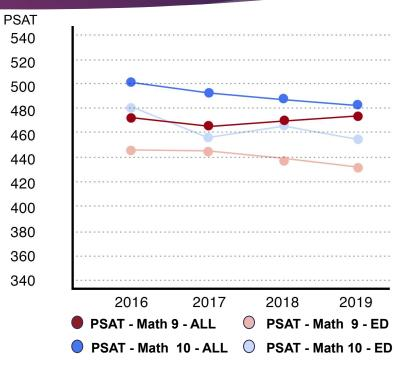
Caledonia **PSAT 9 & 10** Total Average Score and ELA & Math All Students



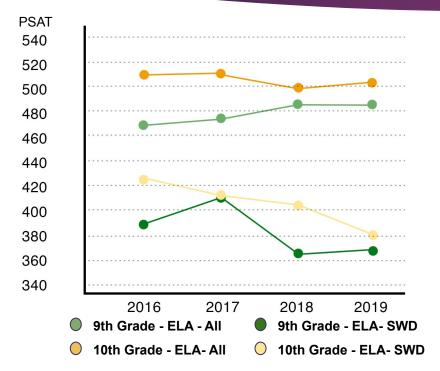


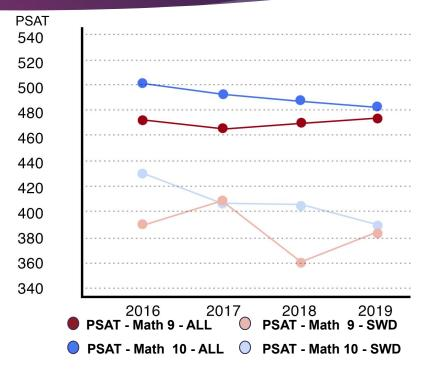
Caledonia **PSAT 9 & 10** Total Average Score and ELA & Math Economically Disadvantaged



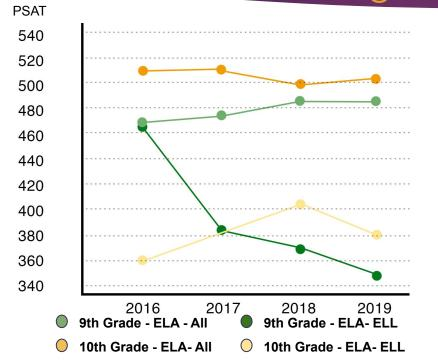


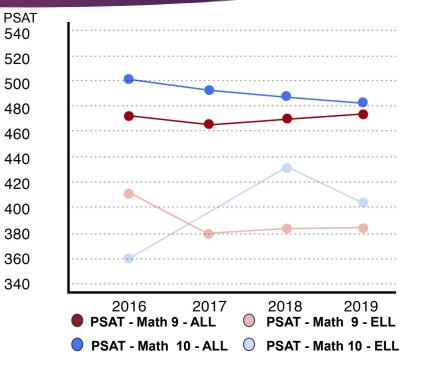
Caledonia **PSAT 9 & 10** Total Average Score and ELA & Math Students with Disabilities





Caledonia **PSAT 9 & 10** Total Average Score and ELA & Math English Learners



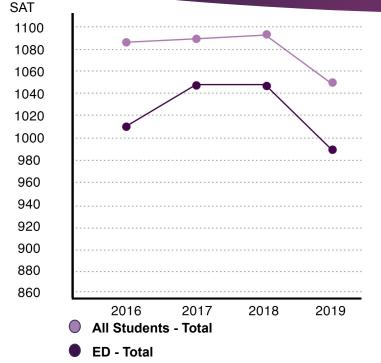


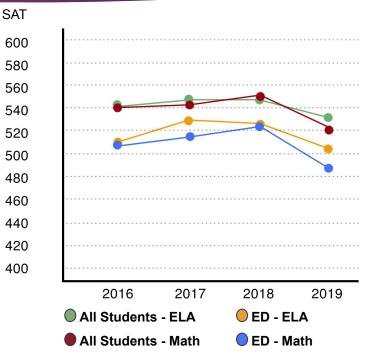
Caledonia **SAT** Total Score and ELA & Math All Students SAT SAT

Math

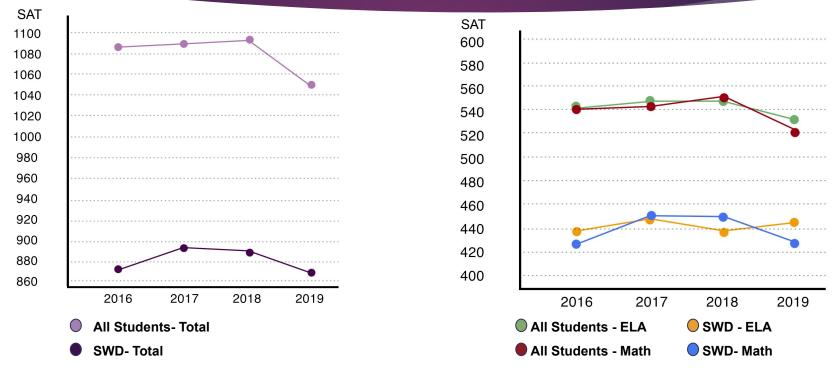


Caledonia SAT Total Average Score and ELA & Math Economically Disadvantaged





Caledonia **SAT** Total Average Score and ELA & Math Students with Disabilities



State Required Assessments: Spring 2019 Next Steps

- English Language Arts
 - PreK-5 CKLA Core Curriculum Implementation: Year 2
 - 6-8 myPerspectives Core Curriculum Implementation: Year 1
 - 9-12 Curriculum Mapping
- Mathematics
 - PreK-8 Core Curriculum Review and Selection
 - 9-12 Curriculum Mapping
- Organizational Coherence
 - Common Assessment Articulation
 - Refined Data Review Process